



GP200 PE swing door – Options



With stainless steel frame for insulating panels (customized)



Door system with opening used for overhead conveyor







PE bumper above window and PVC finger protection




Between changing rooms and production area including stainless steel frame

grothaus



With full gasketing on top, bottom and in the middle



Dimension 2500 mm x 3500 mm



In combination with sliding door in cold storage facility









PE bumper and spring bumper







PE bumper, spring bumper and finger protection



Doors with stainless steel frames for insulating panels and impact panels



PE teardrop bumper 1200 mm high



Stainless steel lock and PE lock protection



In workshop with stainless steel frame, handle, PE bumper and finger protection





PVC finger protection starting from 900 mm



In cold storage with stainless steel flat frame riveting on existing frame



GP360 PE swing door with PE bumper, teardrop bumper and square window 600 x 600 mm $\,$



GP360 with $2 \times 180^{\circ}$ extra-large opening angle and 90° stop on request